Fighting over the casing



Frieze board on the garage



Trimming the belly windows



Trades on site





Paddy Wagon at the door



Routered edge on frieze boards



Morning rainbow



Rainbow getting bigger



Bigger at Sanctuary Line



Lowering the driveway



Move the gravel, haul away the clay



Installing casings



Big time mess in the driveway



Dozer to make it level



Don Heard at the controls




More flooding in the river






Fast running water




Door & window casings



Batten strips



Door ready to install



Driveway lowered & smoothed



Sunrise in Bayfield



Frieze board along the front




Round the corner and up the gable



Levels at the ready



Installing garage window sash



Frieze board up top



Conference




More garage sash installed with a few missing panes of glass



Lightning rods



Replacement panes await



Advice from the left, "Yea, Yea" from the right.



Vapour barrier



Tricky getting it right



Two rooms, south side





6mil poly vapour barrier





Down at the other end






Starting on the corner returns



New panes, old float glass



More new panes using old glass




The windows in the old addition are the ones we used in the garage!






Pickets for the railings



Corner returns roughed in



Soffit vents & lighting



Dave painting the frieze board



Action all around the place



"Georgian Brick" painted crown



Necklace on the lady

